

You Tube

sustainable building materials for healthier homes

Woodfibre Internal Wall Insulation- Quick Application Guide

www.lime.org.uk

ŷ-Mawr

TO BE READ IN CONJUNCTION WITH FULL APPLICATION GUIDE, MATERIAL TECHNICAL DATA SHEETS AND MATERIAL SAFETY DATA SHEETS WHERE APPLICABLE - See www.lime.org.uk for all TDS & MSDS.



Version 1 09/19



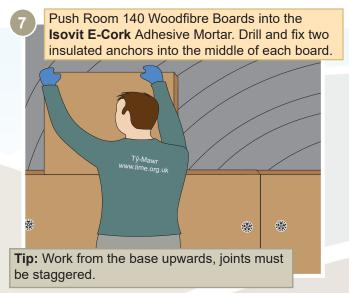
sustainable building materials for healthier homes

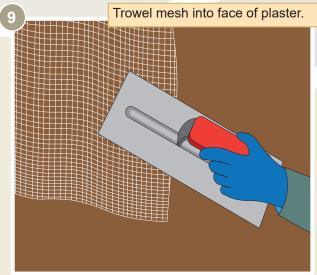
Woodfibre Internal Wall Insulation- Quick Application Guide

www.lime.org.uk

lŷ-Mawr

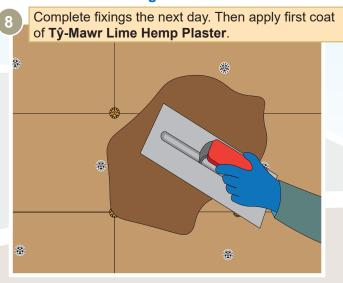
TO BE READ IN CONJUNCTION WITH FULL APPLICATION GUIDE, MATERIAL TECHNICAL DATA SHEETS AND MATERIAL SAFETY DATA SHEETS WHERE APPLICABLE - See www.lime.org.uk for all TDS & MSDS.





Once "stiffened up" brush surface to provide key for final coat.

minuty Tip: Plaster should be too firm to dent with a knuckle but soft enough to mark with a finger nail.



10

On the same day apply further Tŷ-Mawr Lime Hemp Plaster to cover mesh, overall thickness should be approx 9mm.



12

Finishing Options

- Internal Finish Plaster 3mm
- 50/50 Mix of Fine Hemp and Super Fine Internal Finish plaster - 3mm -6mm
- Fine Hemp Plaster 6mm



Please also see our YouTube video! This should be read in conjunction with our full application guide and material safety data sheets - copies can be downloaded from www.lime.org.uk or call 01874 611 350.



sustainable building materials for healthier homes

Woodfibre Internal Wall Insulation- Quick Application Guide

www.lime.org.uk

ŷ-Mawr

TO BE READ IN CONJUNCTION WITH FULL APPLICATION GUIDE, MATERIAL TECHNICAL DATA SHEETS AND MATERIAL SAFETY DATA SHEETS WHERE APPLICABLE - See www.lime.org.uk for all TDS & MSDS.



The application of lime plaster is more involved than using conventional plaster. It is highly recommended to use a builder experienced in the use of lime plaster or at the very least you should get some practical experience e.g. on a course, as it is not possible to cover every point in detail here. However, if you need further guidance after following the advice given, please contact our Product Support Team at tymawr@lime.org.uk or 01874 611 350.

Available Paint Finishes



You Tube

Please also see our YouTube video! This should be read in conjunction with our full application guide and material safety data sheets - copies

can be downloaded from www.lime.org.uk or call 01874 611 350.





sustainable building materials for healthier homes

Woodfibre Internal Wall Insulation- Quick Application Guide

TO BE READ IN CONJUNCTION WITH FULL APPLICATION GUIDE, MATERIAL TECHNICAL DATA SHEETS AND MATERIAL SAFETY DATA SHEETS WHERE APPLICABLE - See www.lime.org.uk for all TDS & MSDS.

Approximate Coverage Rates

Isovit E-Cork - A 20kg bag will cover 6m² at 6mm thick

- **Tŷ-Mawr Lime Hemp Plaster** 20kg wet mix will cover 1m² at 15mm or 2.5m² at 6mm 20 litres of dry mix will cover 1.2m² at 15mm or 3m² at 6mm.
- Schneider Woodfibre Room 140 40mm 0.6m x 1.25m 0.75m2 per board 60mm - 0.6m x 1.25m - 0.75m2 per board 40mm T&G - 0.58m x 1.25m - 0.75m2 per board 60mm T&G - 0.58m x 1.25m - 0.75m2 per board

See our quantity calculator on www.lime.org.uk for assistance with calculating the quantity as well as the type of materials you may require.

Protection of Work

Please refer to full application guides, material technical data sheets and material safety data sheets for protection of work guidelines.

Storage

For storage guidelines please refer to full application guides, material technical data sheets and material safety data sheets for protection of work guidelines.

After Care

Your finished lime plaster will care for your building for years to come as well as helping to control the humidity of the internal environment. It gives a beautiful finish that no modern plaster can replicate. We highly recommend that you finish it with a vapour permeable and preferably a natural paint, your choice will depend on the level durability vapour control and required aesthetic.

For further information about the whole subject and illustrated diagrams of lime plastering and pointing techniques, see The Lime Handbook now available to order on www.lime.org.uk

Health and Safety Information



Warning Skin Irritation 2 H315 - Causes skin irritation STOT SE 3 H335 - May cause respiratory problems



Danger Eye Damage 1 H318 - Causes serious eye damage Precautionary Statements

P102 Keep out of reach of children

P280 Wear protective gloves, eye protection/face mask.

P305 + P351 + P310 If in eyes rinse cautiously with water for several minutes and immediately get medical assistance.

P352 + P352 If on skin, wash affected area part immediately with plenty of soap and water.

Distribution Warehouse: Unit 12, Brecon Enterprise Park, Brecon, Powys, LD3 8BT Tel: 01874 611 350 Fax: 01874 658 502 Email: tymawr@lime.org.uk www.lime.org.uk



ŷ-Mawr